O

0


# My Kwanzaa Book

O

Copyright ©2009 T. Smith Publishing. All rights reserved.

Mazao

O



O The crops.

Copyright ©2009 T. Smith Publishing. All rights reserved.



O

The mat.


Copyright ©2009 T. Smith Publishing. All rights reserved.

0

Kinara

Kinara

0



0

The candle holder.


Copyright ©2009 T. Smith Publishing. All rights reserved.

0

Muhindi

Muhindi

O



O

The corn.

Copyright ©2009 T. Smith Publishing. All rights reserved.

## o Mishumaa Şaba



Mishumaa

0

O

The candles.

Copyright ©2009 T. Smith Publishing. All rights reserved.

## O Kikombe cha Umoja




O

cha Umoia

0

The unity cup.

Copyright ©2009 T. Smith Publishing. All rights reserved.



Copyright ©2009 T. Smith Publishing. All rights reserved.

www.tlsbooks.com

Zawadi

### Kwanzaa Word Search Puzzle

Find and circle all of the words from the word box.

0

O

0

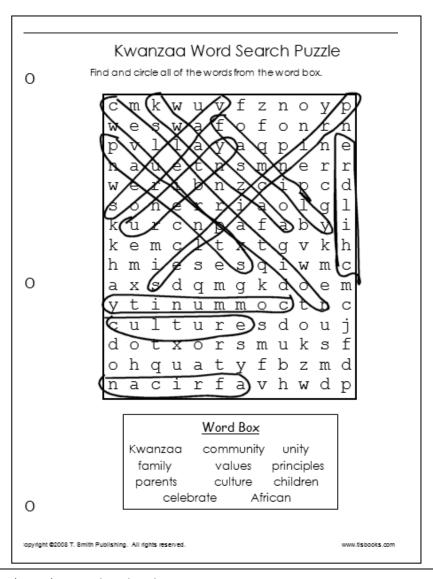
k V f Z m u n 0 р f n r n i a q  $\mathbf{n}$ e t n S m r i b p е r n Z W C r n r a f b r n u р t k t g X m i S е S q h m W m d k d S q  $\mathfrak{m}$ g 0 a  $\mathbf{X}$ m u m m 0  $\mathbf{n}$ d r е S u f d k r S 0 m u f d h q u t Z m O a i f а h d r V

#### Word Box

Kwanzaa community unity
family values principles
parents culture children
celebrate African

Copyright ©2009 T. Smith Publishing. All rights reserved.

Answer key and binding instructions for My Kwanzaa Book.



Print page 1 (cover) on cardstock or heavy paper.

Print pages 2-9.

Cut each page and the cover along the solid black line – INCLUDE THE TABS.

Punch holes where indicated and secure with brads or string.

You may include a blank back cover made of cardstock or heavy paper.