

Find the secrets words

Can you find these words?

BELL SAFE
DANGER STOP
LISTEN TRACK
LOOK TRAIN

| S T O P B T D A N G E R S A F E L A L O O K L I T R A C K N N E T |
|---|
| N E T S I L |

Hey kids, do you know what these mean?

A) The RAILWAY CROSSING sign (crossbuck) means that you are at a highway/ railway crossing. STOP, LOOK and LISTEN for the train.

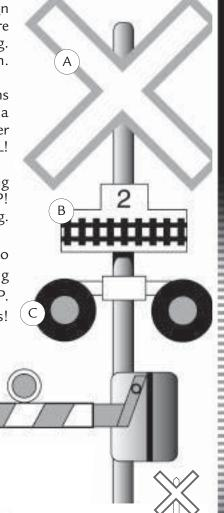
B) The MULTIPLE TRACK sign means there is more than one set of tracks at a crossing. Trains could be going in either direction on any track. BE CAREFUL!

C) When the LIGHTS are flashing and the BELL is ringing, STOP!

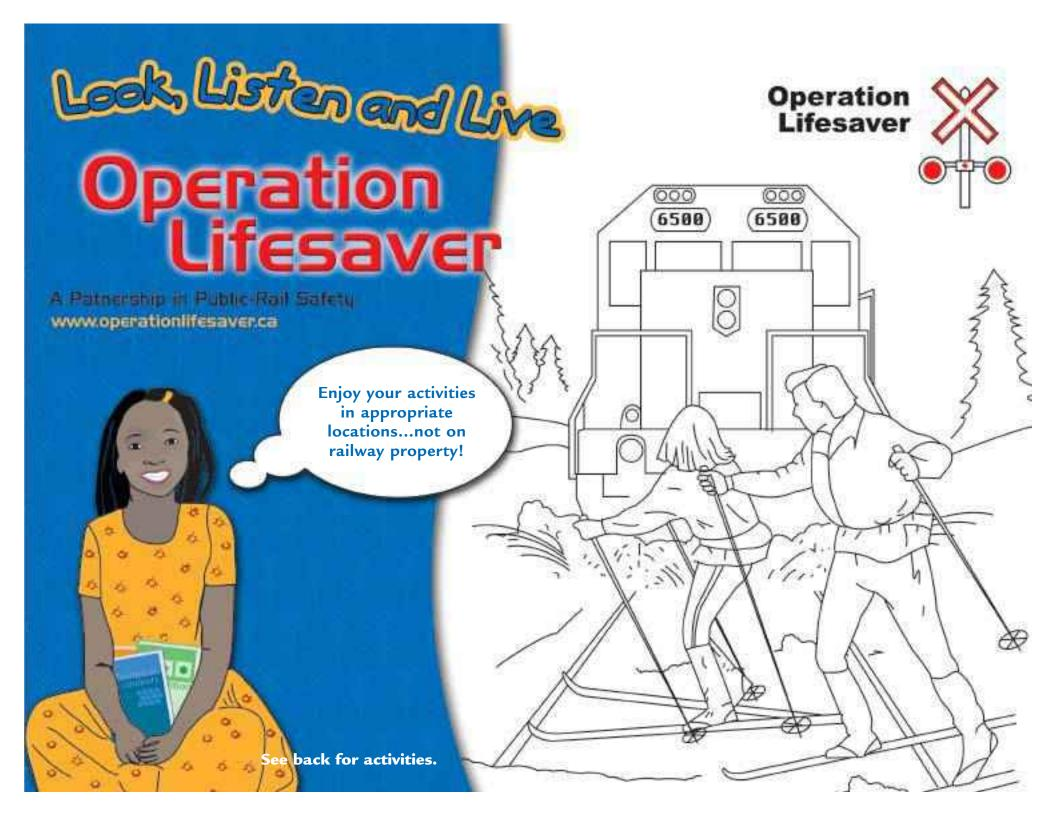
A train is coming.

D) The lowered GATE also tells you that a train is coming and you must STOP.

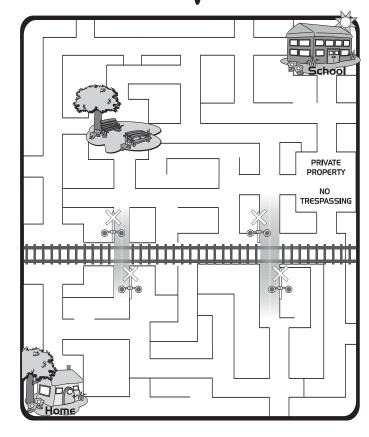
Don't go past the gates!







Find the safe way home



Can you find your way home without taking dangerous shortcuts through railway property? Remember that trains, tracks and railway yards are all private property.



Playing on railway property
is against the law and very dangerous.
Don't play on railway property. Trains are
big and heavy and can move at any time.
When they do, they cannot stop quickly.
Stay Off! Stay Away!
Stay Alive!

Find the secret message

Circle the letters of the words on the word list. They may appear frontwards, backwards and diagonally. Can you find them all? The letters that are left will form a secret message. Can you find it?

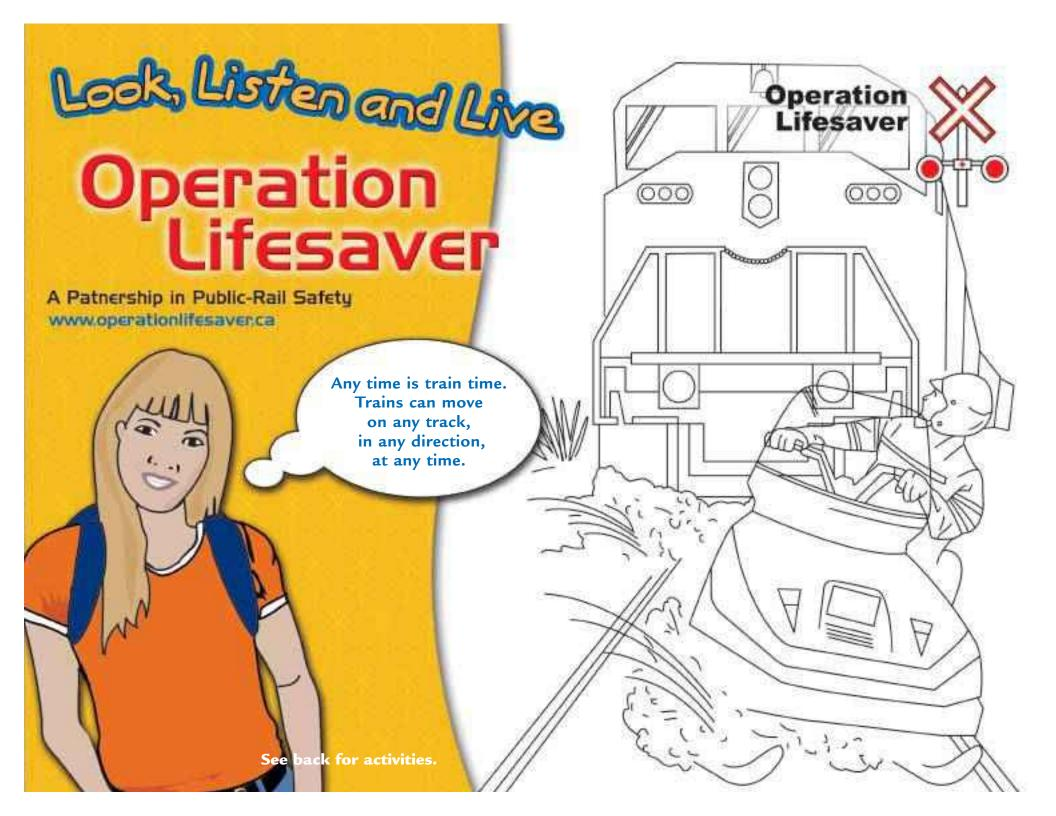
BELL SAFE
DANGER SIGNS
LISTEN STOP
LIVE TRACK
LOOK TRAIN

| Н | Α | N | I | Α | R | T | ٧ |
|---|----------|---|---|---|---|---|---|
| N | E | K | 0 | 0 | L | R | R |
| F | E | 5 | В | U | N | Α | E |
| Α | N | T | I | E | D | C | G |
| P | L | L | 5 | G | L | K | N |
| Α | Y | 5 | I | I | N | L | Α |
| E | F | Α | 5 | V | L | 5 | D |
| Α | <u>S</u> | 1 | 0 | P | E | F | E |

Secret message







What did you say?

How many safety messages can you unscramble? Use the code to find out.

| 1=A | 2=B | 3=C | 4=D | 5=E | 6=F | 7=G |
|------|------|------|------|------|------|------|
| 8=H | 9=I | 10=J | 11=K | 12=L | 13=M | 14=N |
| 15=O | 16=P | 17=Q | 18=R | 19=S | 20=T | 21=U |
| 22=V | 23=W | 24=X | 25=Y | 26=7 | | |

When waiting for a train, be sure to stand well back from the edge of the platform or the painted safety line. Standing or playing too close to the tracks can be dangerous.



| 3 | 19 | 20 | 1 | 2. | 5 | |
|---|----|----|----|----|---|----|
| | 1 | 23 | 1 | 25 | 5 | |
| | | 19 | 20 | 1 | | 25 |
| | 1 | 12 | 9 | 22 | | 5 |

| 4 | 15 | 14 | 20 | | 16 | 21 | 20 | |
|---|----|----|----|----|----|----|----|---|
| | | | 18 | | 12 | 9 | 6 | 5 |
| | - | 14 | | 20 | 8 | 5 | | |
| | | 12 | 9 | 14 | 5 | | | |



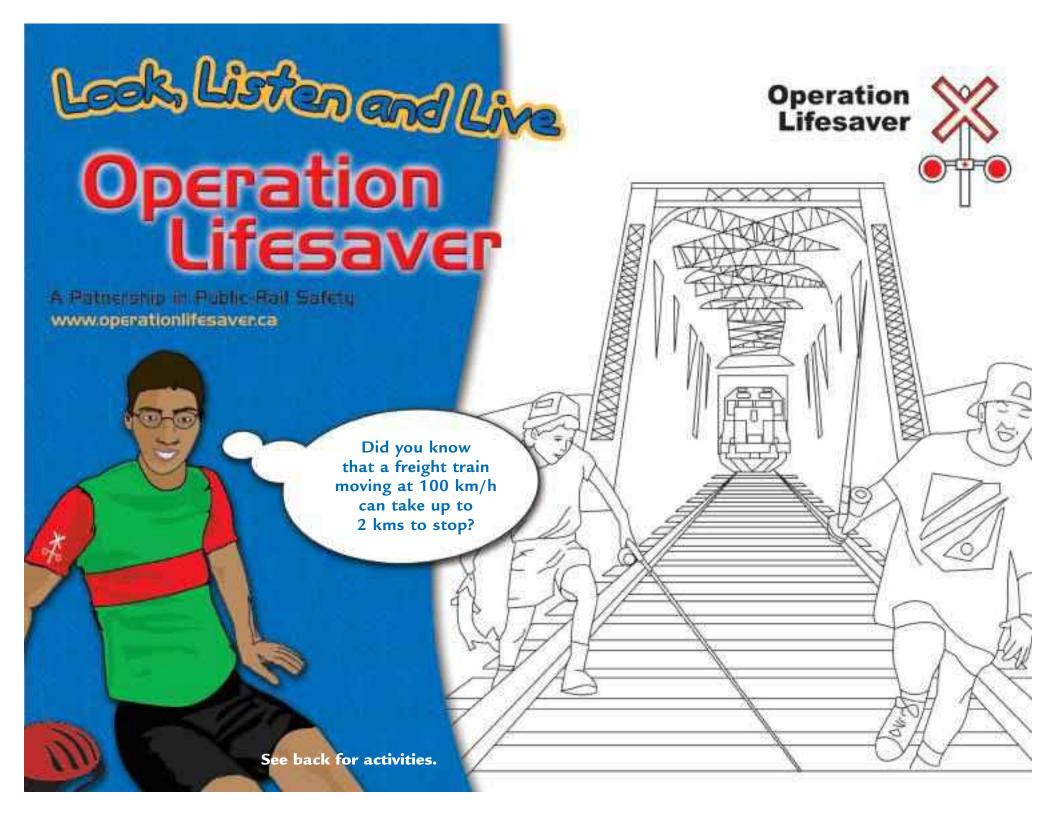
| 15 | 2 | | | | | | | | |
|----|---|---|----|---|----|----|----|---|--|
| | | | 25 | | 1 | 12 | 12 | | |
| 19 | | | 14 | | | 1 | 14 | 4 | |
| 19 | 9 | 7 | 14 | 1 | 12 | 19 | | | |


| | 40 | 1 | 9 | 12 | | 16 | 18 | 15 | 16 | 5 | 18 | 20 | 25 |
|---|----|----|----|----|----|----|----|----|----|----|----|----|----|
| 5 | 18 | | 19 | | 16 | 18 | 9 | 22 | 1 | 20 | 5 | | |
| | | 16 | 18 | 15 | 16 | 5 | 18 | 20 | 25 | | | | |



C-EN

.. Stay away stay alive / 4. Be smart Be safe / 5. Rail property is p.

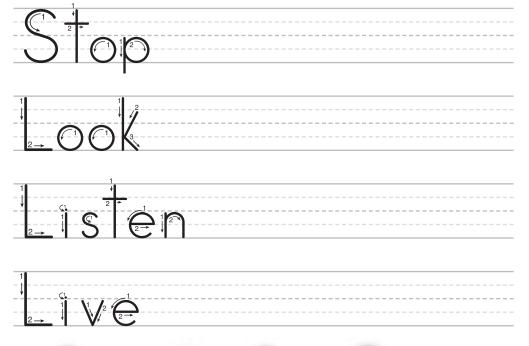


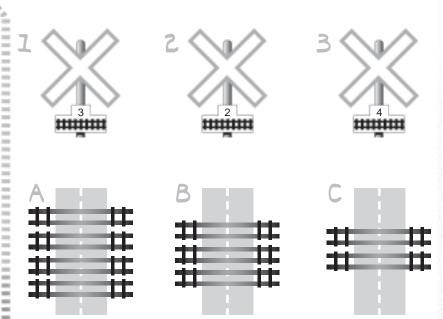


A Multiple Track sign
will tell you how many train
tracks there are at a crossing.
If there is only one train track,
you will see the crossbuck
without the Multiple
Track sign.

match these?

Can you match the Multiple Track sign on the top with the correct number of tracks on the bottom?









P-C 3-7 d-1 SIAMSII